

SharePoint Security

Advanced SharePoint Security Tips and Tools

16 Feb 2011 – HackCon 2011 – Oslo, Norway



Presented by: Francis Brown & Rob Ragan Stach & Liu, LLC www.stachliu.com





- Brief Intro to SharePoint
 - Overview of Major Components
- SharePoint Security
 - Security Tips and Tools



Background GETTING UP TO SPEED





- Windows SharePoint Services (WSS)
- Office SharePoint Server 2007/2010 (MOSS)
- SharePoint Designer 2007/2010 (SPD)











Core Components

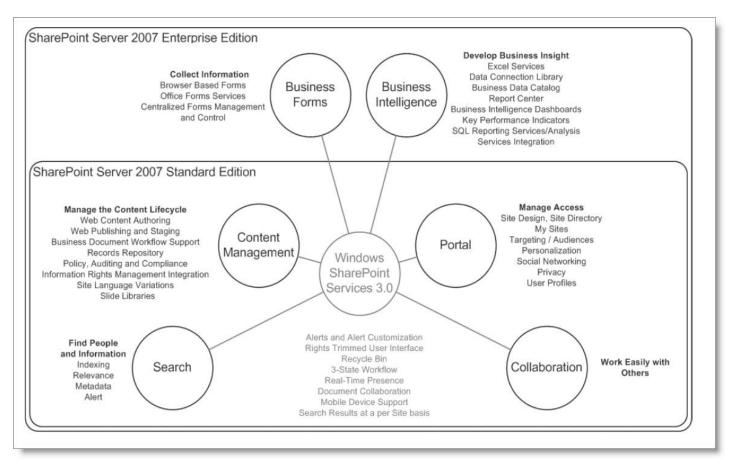
MS SharePoint Products & Technologies





Core Components

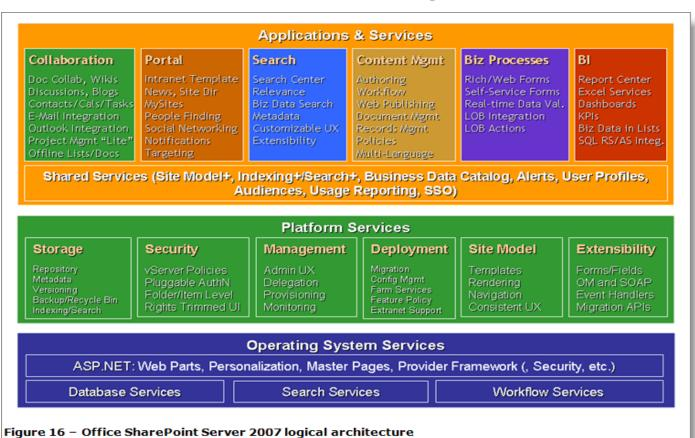
MS SharePoint Products & Technologies





Core Components

MS SharePoint Products & Technologies





Centralized Portal

MS SharePoint Products & Technologies







Intro to SharePoint

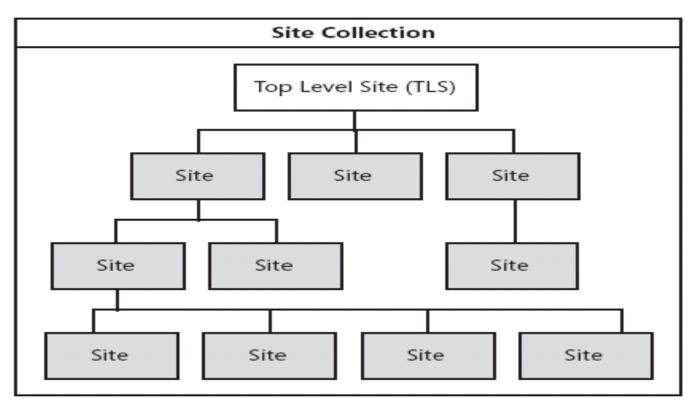


Figure 1-6 Site collections are a structured collection of sites.

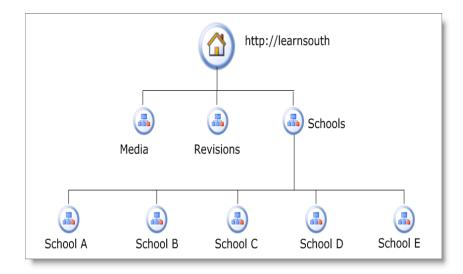


SharePoint Site Hierarchy

Intro to SharePoint

Base Site URLs:

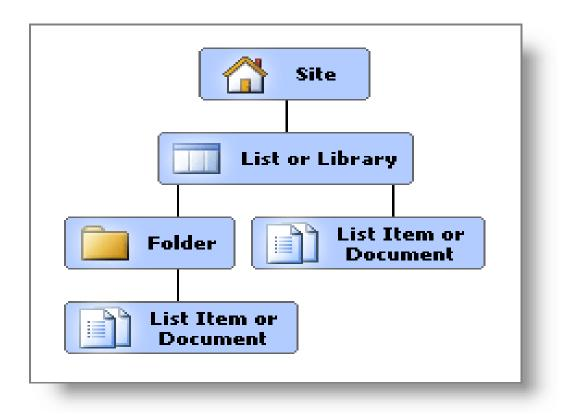
- http://learnsouth/
- http://learnsouth/Media/
- http://learnsouth/Revisions/
- http://learnsouth/Schools/
- http://learnsouth/Schools/SchoolA/
- http://learnsouth/Schools/SchoolB/
- http://learnsouth/Schools/SchoolC/





Site Structure

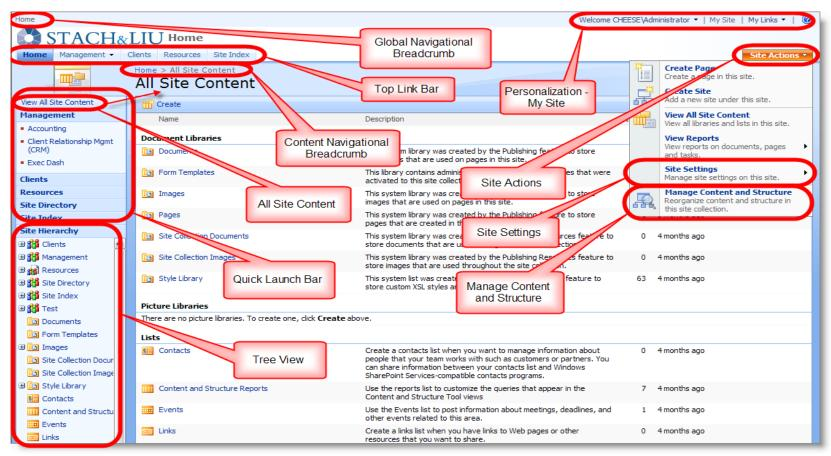
Intro to SharePoint





Site Navigation

Intro to SharePoint





Security Tips what you should know



Security Tips Sharepointsecurity

Security Tip

- 1 Know your external exposure...
- 2 Beware of normal users with excessive access...
- 3 Spot check user permissions and inheritance...
- 4 Beware third-party plugins/code...BUT not too much...
- 5 Backup every which way from Sunday...



. . .

Security Tip #1 KNOWYOUR EXTERNAL EXPOSURE



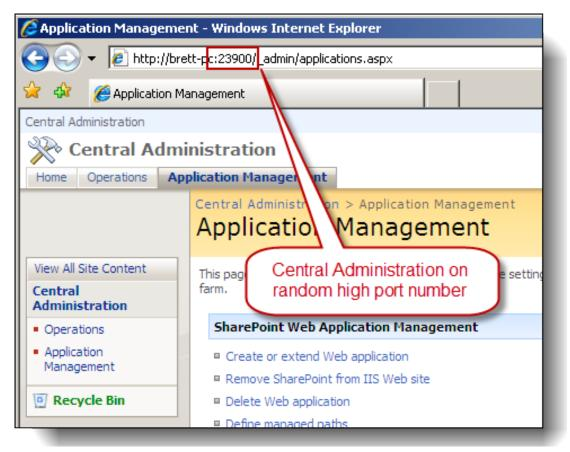
External Exposure

- 1. "Google Hack yourself"
 - 1. Search Google for exposed SharePoint admin pages
 - 2. E.g. inurl:"/_catalogs/wt/"
 - 3. NEW: SharePoint Google Regexs for S&L SearchDiggity 118 queries
- 2. SharePoint URL Brute-forcing
 - 1. Forceful browse to common SharePoint extensions to test access
 - 2. NEW: Tool to bruteforce SharePoint URLs 99 known extensions
- 3. Nmap for other SharePoint administrative apps
 - 1. E.g. Central Administration, Shared Service Providers (SSP)



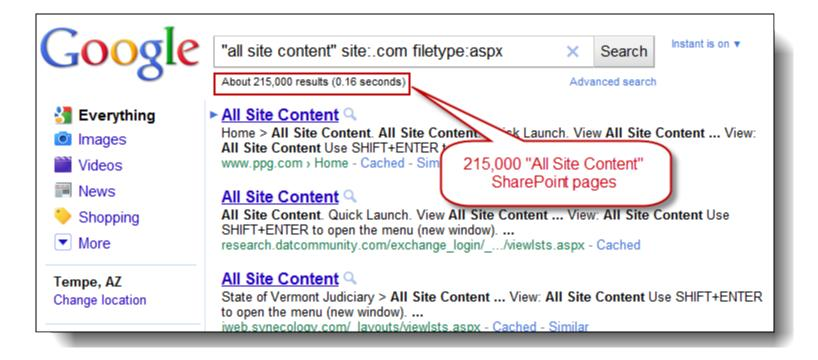
External Exposure

SHAREPOINT ADMIN WEB APPS



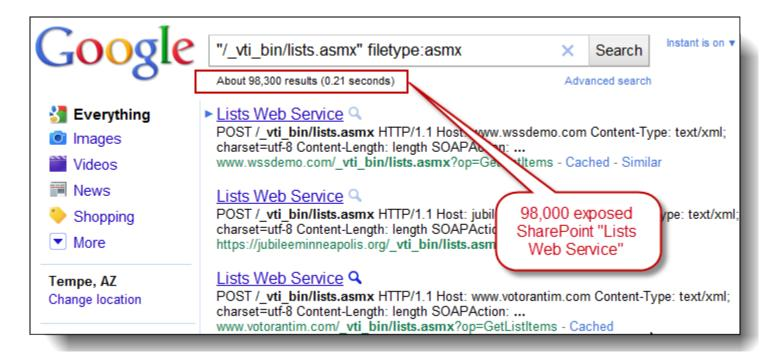


External Exposure GOOGLE HACKING SHAREPOINT





External Exposure GOOGLE HACKING SHAREPOINT





SHAREPOINT HACKING TOOLS



External Exposure SHAREPOINT URL BRUTEFORCING

Microsoft Windows XP [Version 5.1.2600] (C) Copyright 1985-2001 Microsoft Corp.

C:\GH\>perl "SharePointURLBrute.pl" TestApps.txt SharePoint-UrlExtensionsv4.txt

Starting search for common SharePoint Pages

FOUND: http://www.example.com/ catalogs/wp/Forms/AllItems.aspx FOUND: http://www.example.com/ catalogs/wt/Forms/Common.aspx FOUND: http://www.example.com/ layouts/listedit.aspx FOUND: http://www.example.com/layouts/MyInfo.aspx picker.aspx is the FOUND: http://www.example.com/ layouts/MyPage.aspx Active Directory FOUND: http://www.example.com/ layouts/MvTasks.aspx lookup tool FOUND: http://www.example.com/layouts/picker.aspx FOUND: http://www.example.com/ layouts/policyconfig.aspx FOUND: http://www.example.com/ layouts/Policylist.aspx FOUND: http://www.example.com/ layouts/useredit.aspx FOUND: http://www.example.com/ layouts/viewgrouppermissions.aspx FOUND: http://www.example.com/default.aspx FOUND: http://www.example.com/Pages/Forms/AllItems.aspx Search Complete

C:\GH\>



Security Tip #2 BEWARE USERS WITH EXCESSIVE ACCESS



Excessive User Access

MORE THAN YOU BARGAINED FOR...

- Web Services examples
 - Admin.asmx
 - Permissions.asmx
- User Administration examples
 - "People and Groups"
 - "Add Users"
 - "PeoplePicker"





CONTINUED SHAREPOINT HACKING

Excessive User Access

SHAREPOINT WEB SERVICES

Permissions

The following operations are supported. For a formal de

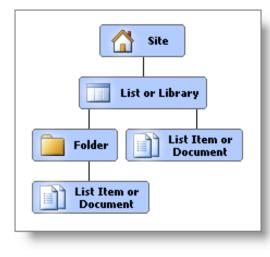
- <u>AddPermission</u>
- AddPermissionCollection
- GetPermissionCollection
- RemovePermission
- RemovePermissionCollection
- UpdatePermission

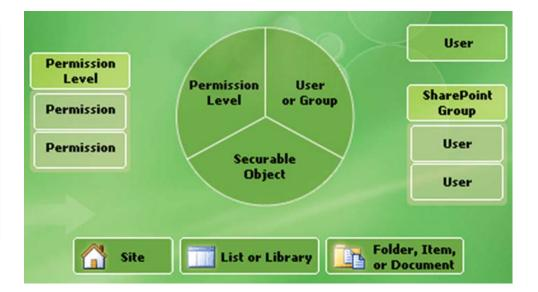


Security Tip #3 CHECK PERMISSIONS AND INHERITANCE



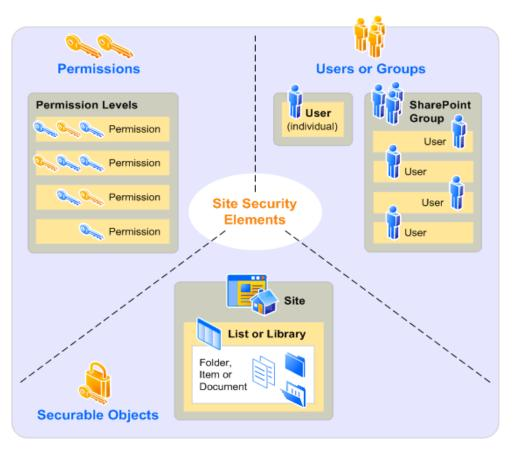
User Permissions SECURITY TIPS





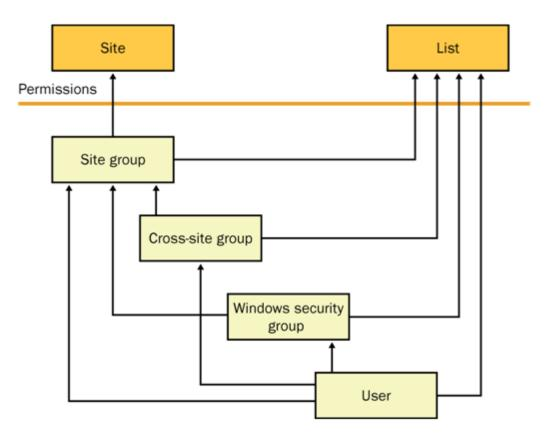


User Permissions SECURITY TIPS





User Permissions SECURITY TIPS





Security Tools USER PERMISSIONS

Team Site > Site Settings > Set S

Site Security Management

Manage Site Security

Set Site Security

Restore Default Security

	A CORRECT OF A CORRECT OF	Site Settings > Set Site Securi e Security	ty	 Restore Default Security 					
Site Security Hierarchy	Use this page to give new permissions. NOTE: This will clear all selected items of their inherited AND custom security and replace it with the security specified on this page.								
 ⇒ provide the state of the state	Add Users You can enter	user names, group names, or e-mail	addresses. Se	parate them with semicolons.	Users/Groups:				
	Give Permis Choose the pe	s sion ermissions you want these users or gr	roups to have.		Give Permission Full Control - Has full control. Gesign - Can view, add, update, delete, approve, and customize. Contribute - Can view, add, update, and delete. Read - Can view only. Restricted Read -				
	_	Users/Groups	Туре	User Name	Ac	id to List			
	Remove	WSSDEVELOPMENT\administrator	User	WSSDEVELOPMENT\administrator					
	Remove	WSSDEVELOPMENT\domain admins	Domain Group	WSSDEVELOPMENT\domain admins	Full Control				
	Remove	Test Members	SharePoint Group	Test Members	Contribute				
	Remove	User, Test	User	WSSDEVELOPMENT\testuser	Restricted Read				
					Set	t Security			



Security Tools USER PERMISSIONS

Users and Permissions

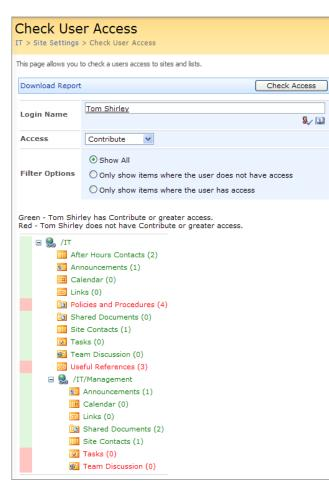
People and groups

Site collection administrators

Advanced permissions

Check User Access

View Permission Inheritance





Security Tools USER PERMISSIONS

🐚 SUSHI	
(戸) S(ecurity Reports
Administration Security Reports Profile Images Import Backup Restore Email Test Ests Copy A View Meta Data Bulk List Creation Bulk Site Columns Delete Old Documents Sites Bulk Site Creation Themes Help & Settings	Select a site site found: http://test-a4q5oui8zq ✓ SharePoint Site: http://test-a4q5oui8zq Choose A Security Report ⓒ Show Permissions Inheritance For Site Collection ⓒ List Group Membership for User ⓒ Find All Pe Get Users User: TEST-A4Q5OUI8ZQ\ad ♥ Run Security Report Group Membership for User TEST-A4Q5OUI8ZQ\admin For the site collection http://test-a4q5oui8zq Site Collection Administrators: user TEST-A4Q5OUI8ZQ\administrator is a site collection admin SharePoint Groups: Approvers Designers Hierarchy Managers Home Owners Quick Deploy Users Restricted Readers Style Resource Readers Viewers Active Directory Groups:



Security Tip #4 BEWARE THIRD-PARTY CODE ... NOT TOO MUCH



Third-Party Plugins

- SharePoint without third-party plugins is like an iPhone with no apps
 - Solutions, Features
 - Web Parts, Templates
- If too strict, people will circumvent you



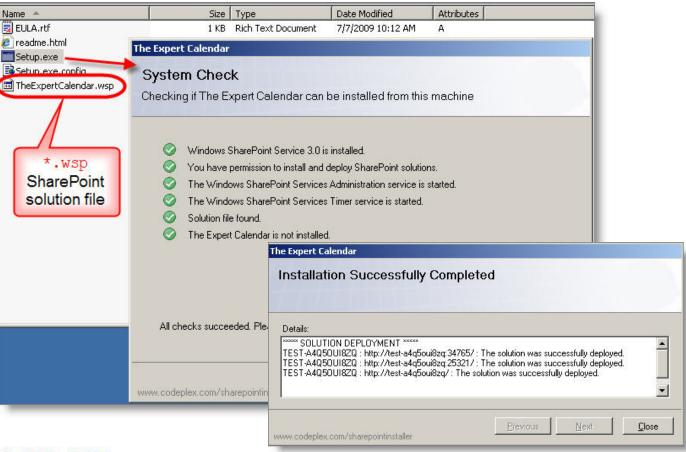
Third-Party Plugins

Central Administration	Welcome T	EST-A4Q5OUI8ZQ ¹	administrator 🕶 My Site	My Links 🕶 🔞
🔆 Central Adı	ninistration			
Home Operations	Application Management			Site Actions 🔻
	Central Administration > Operations > So Solution Management	olution Managen	nent	
View All Site Content	This page has a list of the Solutions in the farm.			
Central Administration	Name	Status	Deployed To	
 Operations 	accesscheckerwebpart.wsp	Deployed	http://test-a4q5oui8zq:3	34765/,
 Application Management 	smarttools.enhancedsiteactions_v1_1.wsp	Deployed	http://test-a4q5oui8zq:34765/,	
Shared Services Administration				
SharedServices1				
Recycle Bin				
Recycle Bin				



Third-Party Plugins

SOLUTIONS





Third-Party Plugins

FEATURES

_				
STACH	LIU Home			
Home Management -	Clients Resources Site Index Project	Test test		Site Ac
	Home > Site Settings > Site Features Site Collection Featur	res		
	Name			Status
	Access Checker Web Part Quickly check what objects within a access to.	a Sharepoint site hierarchy a user has	Deactivate	Active
	Bamboo Calendar Plus Web P Add advanced calendaring display Calendar Plus Web Part.	art capabilities to a site with the Bamboo	Deactivate	Active
	Bamboo ListRollup WebPart Bamboo ListRollup WebPart		Deactivate	Active
	Bamboo World Clock And Wea		Deactivate	Active
	Collect Signatures Workflow Gathers signatures needed to com	plete a Microsoft Office document.	Deactivate	Active
		by Ton Stegeman for this site collection. t By Type' and the filter web parts 'List	Deactivate	Active
	Disposition Approval Workflow Manages document expiration and decide whether to retain or delete	retention by allowing participants to	Deactivate	Active
		Part at the regular content query web part uch as context menus per item support.	Deactivate	Active



 \bigcirc

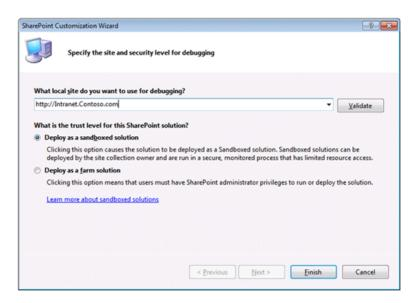
Third-Party Plugins

STACH&LIU Clients Clients Resources Site Index Site Acti Home Management -Home > Clients > Site Settings > Site Features Site Features Name Status Office SharePoint Server Enterprise Site features Features such as the business data catalog, forms services, and Deactivate Active Excel Services, included in the Office SharePoint Server Enterprise License Office SharePoint Server Publishing Activate Create a Web page library as well as supporting libraries to create and publish pages based on page layouts. Office SharePoint Server Standard Site features 20 Deactivate Active Features such as user profiles and search, included in the Office SharePoint Server Standard License Team Collaboration Lists A 💕 Deactivate Active Provides team collaboration capabilities for a site by making standard lists, such as document libraries and issues, available. Translation Management Library Create a translation management library when you want to create documents in multiple languages and manage translation tasks. Active Deactivate Translation management libraries include a workflow to manage the translation process and provide sub-folders, file versioning, and check-in/check-out.



Third-Party Plugins

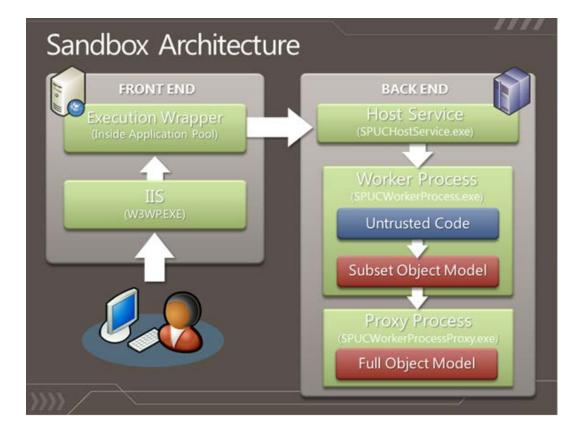
- SharePoint 2010 has sandboxed solutions
- Minimize risk of running untrusted third-party plugins







Third-Party Plugins SANDBOXED SOLUTIONS







Security Tip #5

BACKUPEVERY WHICH WAYFROMSUNDAY



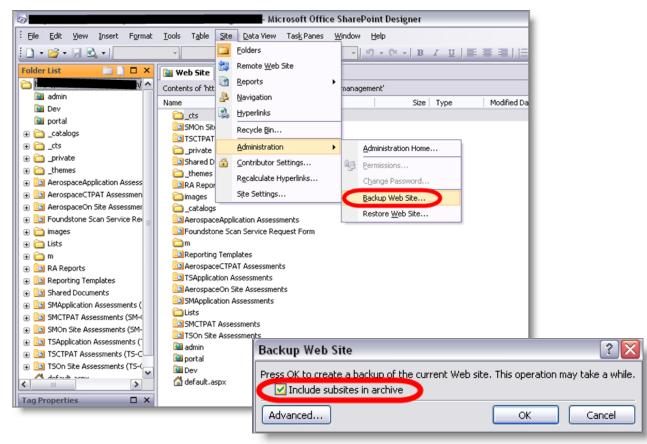
Backups

MANY METHODS ... MOST TERRIBLE

- 1. Microsoft System Center: Data Protection Manager
- 2. Windows 2003/2008 Server backups
- 3. Stsadm.exe cmdline tool backups
- 4. Central Administration v3 backups
- 5. SharePoint Designer backups
- 6. Site and List template backups
- 7. Raw MS SQL database backups



Backups Sharepoint designer





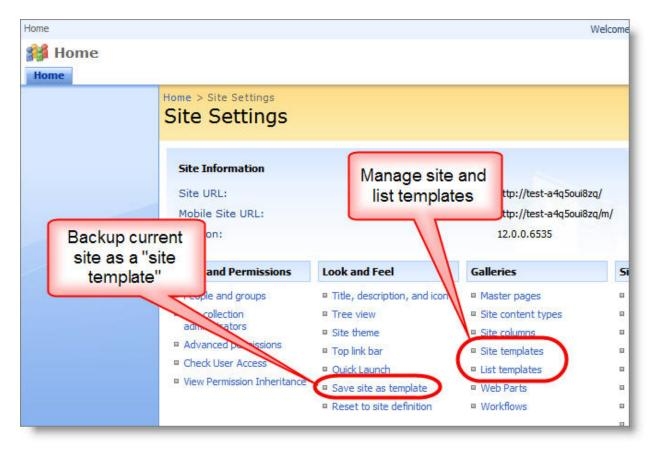
Backups stsadm / central administration

stsadm.exe -o backup -url <URL name> -filename <\\server. name\folder name\file name> [-overwrite]

Central Administration		Welcome CHEESE\administrator 🔻 📗	
🔆 Central Adr	ninistration		
	Application Management		
	Central Administration > Operations Operations		
View All Site Content	This page contains links to pages that help you manage your server or server are running on each server, and changing settings that affect multiple server		
Administration Operations	Topology and Services	Global Configuration	
 Application Management 	 Servers in farm Services on server 	 Timer job status Timer job definitions 	
Shared Services Administration	Outgoing e-mail settings	Master site directory settings	
 SharedServices1 	 Incoming e-mail settings Approve/reject distribution groups 	 Site directory links scan Alternate access mappings 	
Recycle Bin	Security Configuration	Manage farm features Ouiesce farm	
	Service accounts	 Solution management 	
	 Information Rights Management Antivirus 	Backup and Restore	
	 Blocked file types Update farm administrator's group 	 Perform a backup Backup and restore history 	
	 Information management policy configuration Manage settings for single sign-on 	 Restore from backup Backup and restore job status 	



Backups SITE AND LIST TEMPLATES





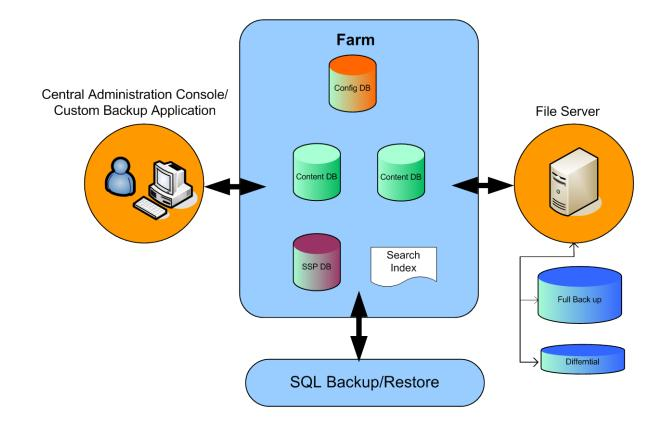
Backups SITE AND LIST TEMPLATES

Home > Site Settings > Save as Template Save Site as Template	Saves as single *.stp file
Use this page to save your Web site as a site template. Users can create new Web sites	from this template.
File Name Enter the name for this template file.	File name:
Name and Description The name and description of this template will be displayed on the Web site template picker page when users create new Web sites.	Template name: Site Backup Template description:
Include Content Include content in your template if you want new Web sites created from this template to include the contents of all lists and document libraries in this Web site. Some customizations, such as custom workflows, are present in the template only if you choose to include content. Including content can increase the size of your template. Caution: Item security is not maintained in a template. If you have private content in this Web site, enabling this option is not recommended.	Can opt to include content (e.g. files, list items, etc.)
	OK Cancel



 \bigcirc

Backups RAW SQL DATABASES





 \bigcirc



Questions? Ask us something We'll try to answer it.

For more info: Email: contact@stachliu.com Project: diggity@stachliu.com Stach & Liu, LLC www.stachliu.com



Thank You

Stach & Liu SharePoint Hacking Diggity Project info: http://www.stachliu.com/index.php/resources/tools/sharepoint-hacking-diggity-project/

